

BIOSCRIP, INC. INVESTOR PRESENTATION

June 2018

NASDAQ: BIOS



THE LARGEST INDEPENDENT NATIONAL PROVIDER OF HOME INFUSION SOLUTIONS

DISCLAIMER

Certain statements in this presentation and other oral or written statements made by the Company from time to time may constitute "forward-looking statements" that involve substantial risks and uncertainties, including the statements regarding 2018 guidance, projections of certain measures of the Company's results of operations, projections of future levels of certain charges and expenses, incremental cost structure improvements and other statements regarding the Company's financial improvement plan and strategy and anticipated effects of the Cures Act. You can identify these statements by the fact that they do not relate strictly to historical or current facts. In some cases, forward-looking statements can be identified by words such as "may," "should," "could," "anticipate," "estimate," "expect," "project," "outlook," "aim," "intend," "plan," "believe," "predict," "potential," "continue" or comparable terms. Because such statements inherently involve risks and uncertainties, actual future results may differ materially from those expressed or implied by such forward-looking statements. Investors are cautioned that any such forward-looking statements are not guarantees of future performance and involve risks and uncertainties, and that actual results may differ materially from those in the forward-looking statements as a result of various factors. Important factors that could cause actual results to differ materially from those in the forwardlooking statement include but are not limited to risks associated with: the Company's ability to make principal and interest payments on its debt and unsecured notes and satisfy the other covenants contained in its debt agreements; the Company's high level of indebtedness; the Company's ability to grow its core Infusion revenues; the Company's ability to continue to execute its financial improvement plan to reduce operating costs and focus its business on its Infusion Services segment; the Company's ability to evaluate opportunities for improvement and implement solutions as part of its strategic review process; the success of the Company's initiatives to mitigate the impact of the Cures Act on its business; reductions in federal, state and commercial reimbursement for the Company's products and services; increased government regulation related to the health care and insurance industries; as well as the risks described in the Company's periodic filings with the Securities and Exchange Commission. The Company does not undertake any duty to update these forward-looking statements after the date hereof, even though the Company's situation may change in the future. All of the forward-looking statements herein are qualified by these cautionary statements. This document contains an estimate of projected adjusted EBITDA. Projected adjusted EBITDA as used in this presentation is consistent with the Company's definition of adjusted EBITDA as presented in its annual reports filed on Form 10-K and quarterly reports filed on Form 10-Q. The Company's May 10, 2018 earnings release furnished on the Company's Current Report on Form 8-K on May 10, 2018 provides a reconciliation of projected adjusted EBITDA to expected results.

WHO IS BIOSCRIP?

- We provide patients with post-acute home infusion therapy healthcare services.
- We are leading the shift in healthcare from the hospital to the low-cost home setting preferred by patients.
- Our solutions improve patient quality of life and reduce overall healthcare system utilization and costs.
- We partner with physicians, hospital systems and healthcare payors.
- We are guided by a patient-centric culture and focus on delivering clinical excellence, unparalleled customer service and superior outcomes.

200,000
Patients
Annually

96%
Patient
Satisfaction

50+ Branches Nationwide

Headquarters	Denver, CO
Year Incorporated	1996
Employees	~2,200
Exchange/Ticker	NASDAQ/BIOS
Recent Price (6/1/18)	\$2.61
Shares Out. (3/31/18)	~128 mm
Market Cap. (6/1/18)	~\$334 mm
Preferred Stock (3/31/18)	~\$90 mm
Net Debt ¹ (3/31/18)	~\$470 mm
Enterprise Value ² (6/1/18)	~\$894 mm

¹ Excludes restricted cash of ~\$5 mm.

² The Enterprise Value is based on the Recent Price, Market Cap, Preferred Stock and Net Debt amounts as of the dates provided herein and do not represent the Enterprise Value as of the date of this presentation.

INVESTMENT HIGHLIGHTS

The Nation's Largest Independent Home Infusion Provider

New Leadership with Proven Value-Creation Track Record

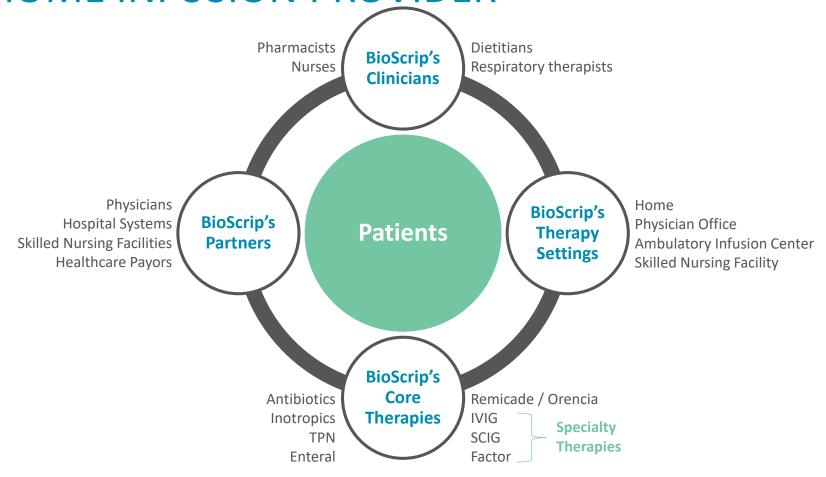
BIOS Turnaround Advancing on Plan with Further Opportunities

Accelerating Cash Flow and Opportunity for De-Leveraging

Only Publicly-Traded "Pure Play" in the Large and Growing Home Infusion Market

Patient Exodus from Hospital to Low-Cost Home Setting: A Long-Term Tailwind

THE NATION'S LARGEST INDEPENDENT HOME INFUSION PROVIDER



National Platform, Infrastructure and Relationships to Deliver the Highest Standard of Patient Care

THE NATION'S LARGEST INDEPENDENT HOME INFUSION PROVIDER

We offer fully-Integrated, high-touch solutions:

Patient Discharge from Hospital (Referral)

Patients are referred to us by physicians, hospital discharge planners and MCOs.

Pharmaceutical Preparation

Compounded and dispensed under the supervision of a registered pharmacist in a state licensed pharmacy.

Pharmaceutical Delivery

75 service locations 28 states 50 states Rx dispensed

Pharmaceutical Administration

Intravenous
Subcutaneous
Intramuscular
Intra-Spinal
Enteral

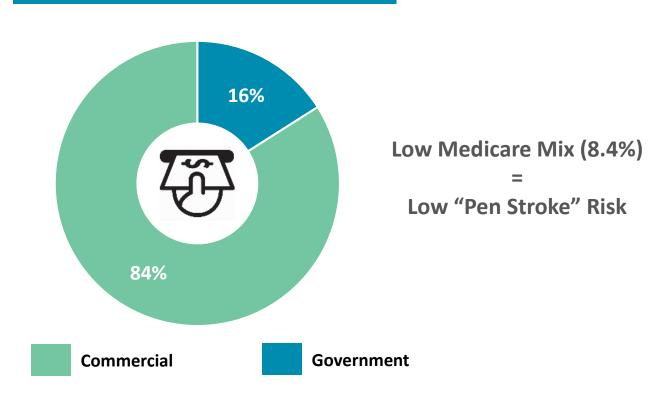
Clinical Monitoring

Ongoing monitoring and communication with physicians to encourage patients to follow prescribed therapies.

- We are **independent** and **nimble**:
 - 100% focused on home infusion (zero competing priorities)
 - Ability to recruit and retain top management and talent
 - M&A flexibility in a fragmented industry
- Outstanding customer satisfaction ratings from referral sources and patients:
 - Speed (rapid patient onboarding)
 - Predictability and consistency (repeat performance)
 - Follow-up (mechanism in place to confirm patient set-up)

DIVERSIFIED PAYOR BASE: 1,000+ RELATIONSHIPS





No Single Payor Accounts for >10% of Sales

NEW LEADERSHIP – PROVEN VALUE-CREATION TRACK RECORD

President and CEO - Coram (2008-2013)

- Executed turnaround of a large underachieving home infusion company
- Grew revenue organically 13% CAGR, from \$600mm to \$1.2B
- Expanded EBITDA margin from 5% to 13%
- Increased shareholder value from ~\$350mm to ~\$2.1B

Chairman and CEO – Home Solutions (2013-2016)

- Executed turnaround, driving double digit core sales and EBITDA growth
- Successful sale to BioScrip

Dan Greenleaf, President and CEO



Joined BioScrip
September 2016

NEW EXECUTIVE LEADERSHIP



September 2016

Daniel Greenleaf - President and CEO

- 15+ years of executive leadership experience in the home infusion and pharmaceutical industries
- Former Chairman & CEO of Home Solutions, CEO of Coram Specialty Infusion Services and COO of Apria Healthcare
- Former CEO of VioQuest Pharmaceuticals and President at Celltech Biopharma; served as Captain, U.S. Air Force

April 2017

<u>Stephen Deitsch – SVP, CFO and Treasurer</u>

- 16+ years of healthcare, strategic and operational financial leadership experience
- Held CFO and key senior financial leadership roles at Zimmer Biomet, Biomet and Lanx
- Former senior audit manager at Ernst & Young and Deloitte



November 2017

Harriet Booker - SVP, COO

- 12+ years of executive leadership experience in the home infusion industry
- Former Chief Commercialization Officer for Coram/CVS Specialty Infusion Services
- Former Interim SVP, Revenue Cycle Management for Option Care



November 2017

<u>Danny Claycomb – SVP, Revenue Cycle Management</u>

- 17+ years of operational financial leadership experience in the healthcare industry
- Former SVP, Revenue Cycle Management at Envision Healthcare and Coram/CVS Specialty Infusion Services
- Proven track record of driving organizational development, financial performance, P&L optimization and growth

BIOSCRIP TURNAROUND STRATEGY KEY PRINCIPLES

Core revenue growth

- Higher mix of profitable core sales
- Sales force effectiveness
- Improved referral source experience
- Managed care pricing

- Patient outcomes and data analytics
- Strategic partnerships (hospitals and payors)
 - Patient redirection efforts
- Federal health services (DOD/VA)

Operational efficiencies

- Supply chain improvements
- Labor management (leaner workforce)
- Optimize delivery and nursing, including AIS utilization

Revenue collections

- Revenue cycle management
- Lower bad debt expense

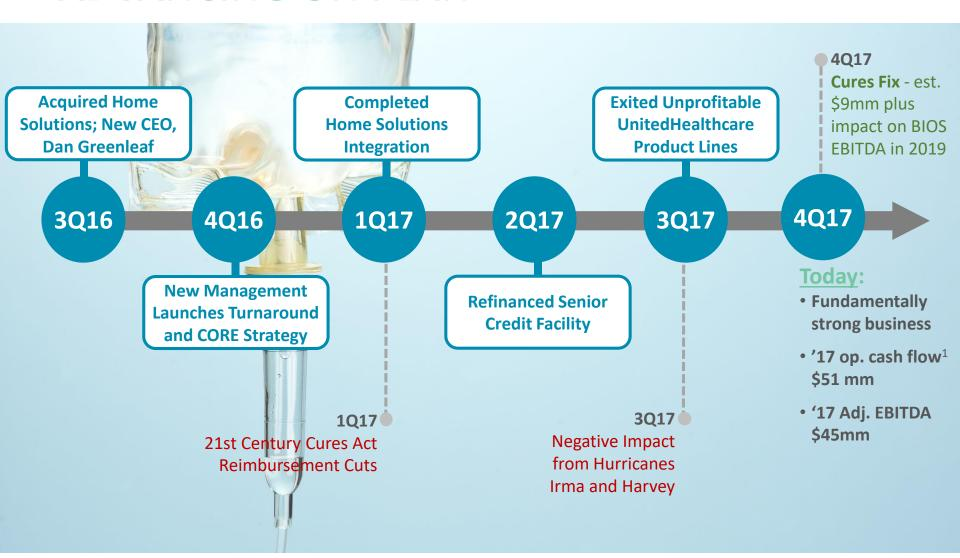
- Lower DSOs
- Accelerate cash flow

Employee effectiveness

- The right people in the right seats
- Reward for performance
- Empower employees

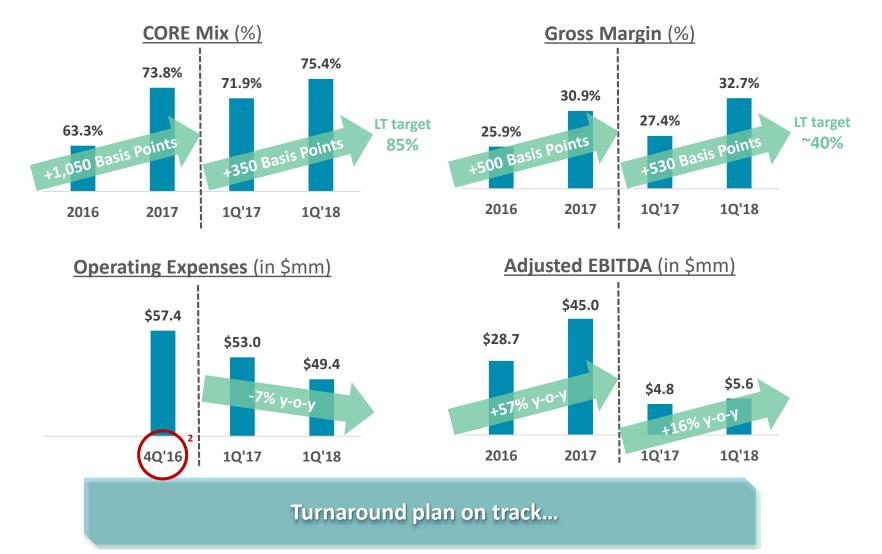
- Enhance transparency and accountability
- Focus team on the right priorities and initiatives

BIOSCRIP TURNAROUND STRATEGY ADVANCING ON PLAN



¹ "Operational cash flow" - defined as operating cash flow before cash interest payments. BIOSCRIP, INC. INVESTOR PRESENTATION // 11

BIOSCRIP TURNAROUND STRATEGY THE RESULTS DEMONSTRATE OUR PROGRESS ¹

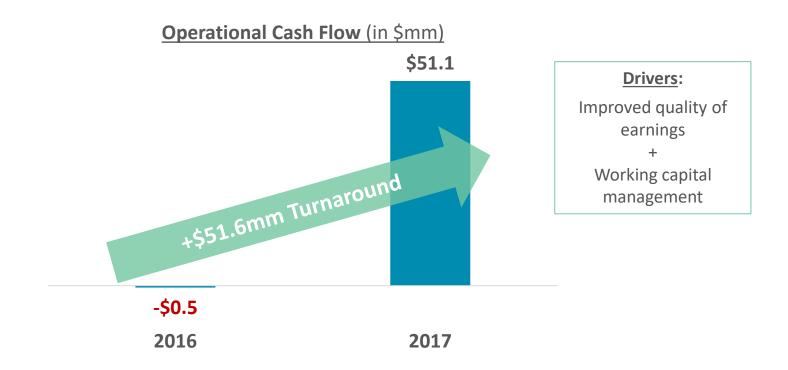


¹ All figures pro-forma for ASC 606, which was implemented on 1/1/2018

² 4Q'16 = first full quarter after Home Solutions acquisition

BIOSCRIP TURNAROUND STRATEGY IMPROVING CASH FLOW

\$51.6mm y-o-y improvement in operational cash flow¹ in 2017:



Approaching an inflection point: opportunity to de-lever anticipated in the near-term.

SNAPSHOT OF CAPITAL STRUCTURE

Capitalization Summary (in millions)	Mar. 31, 2018	Comment
Cash	\$30	• Excludes ~\$5mm of restricted cash
Senior Credit Facility	\$300	 \$310mm facility Completed June 29, 2017 ~9% cash interest rate Eliminates maturities until August 2020
Senior Unsecured Notes	\$200	~8.9% cash interest rateFebruary 2021 maturity
Common Stock (Nasdaq: BIOS)	\$334	• ~128mm shares outstanding as of $3/31/2018$ • Share price of \$2.61 as of $6/1/2018$
Preferred Stock	\$90	11.5% PIKLiquidation preference as of 3/31/2018
Enterprise Value	\$894	• Based on 3/31 balance sheet and 6/1 share price

Liquidity of ~\$40mm, including \$10mm senior credit facility availability

CATALYSTS FOR CONTINUED CASH FLOW IMPROVEMENT AND PATHWAY TO DE-LEVER

Ongoing/Near-Term

- Sales catalysts:
 - Sales force effectiveness
 - CORE sales growth
 - **85%/15%** core/noncore target mix
 - Payer redirection
 - Shift from hospital to home
 - Cures Fix
 - \$9mm plus est. positive impact in 2019
- Margin catalysts:
 - CORE mix increase / pricing increases / Cures fix
 - Supply chain enhancements / formulary mgmt.
 - Operating expense reduction
- Working capital management:
 - Revenue cycle management
 - Bad debt collection initiatives

Medium-/Long-Term

- Potential to refinance at lower interest rate with improved operating performance
- Utilization of net operating losses
- Expanded Medicare payment access (non-DME)
- Accelerated shift from hospital to home

De-Leveraging
Impact: ~10%
Increase in EV
Drives ~20%
Increase in
Equity Value

VISION 2020 - FOUR PRIMARY PILLARS





- Improve quality & standardize processes
- Optimize labor model, reduce facilities expense, lower bad debt
- Accelerate cash receipts

Supply Chain



- Strategic partnerships
- Concentrate market share
- Formulary management





- Strategic partnerships
 - Redirection efforts
- Outcomes-based data and improved pricing

Core Growth



- Expanding core mix
- Redirection efforts

Robust strategic plan in place for delivering significant long-term improvement in EBITDA, cash flow and stakeholder value


PATIENT EXODUS FROM HOSPITAL TO LOW-COST HOME SETTING

Care is moving from the Hospital...



...to the Home

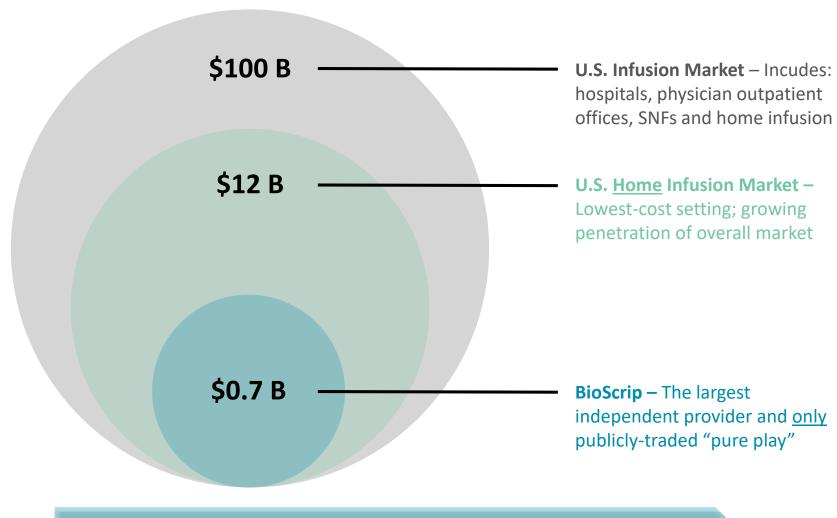
- Waste in healthcare system in large part driven by hospitals
- Up to 1/3rd of total healthcare spend is waste (est. \$1 trillion)
- Higher costs and worse outcomes, including death (440k preventable deaths each year in the hospital)
- 50% of hospitals are not financially sound



- Lowest cost site of care
- Safest site of care;
 lower risk of infection
- Patient preference, empowerment, quality of life
- Healthcare reform moving from fee-for-service to fee-for-outcomes
- The home is becoming the general ward
- Democratization of healthcare (physical, mental and financial health of the patient)

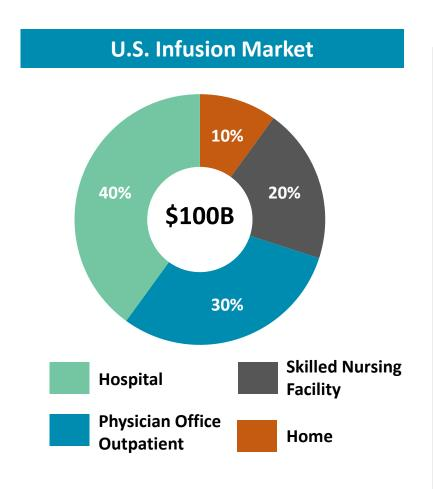
The Home is the Disruptive Service Model within the Infusion Market (think Amazon, Uber)

LARGE AND GROWING MARKET OPPORTUNITY

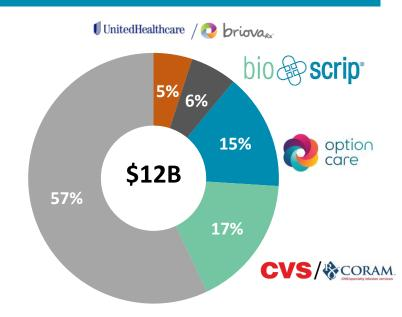


The U.S. Home Infusion Market is Growing by an Estimated 5-7% Per Year

U.S. INFUSION MARKET OVERVIEW



U.S. Competitive Landscape - Home



- Top 4 providers account for >40% of U.S. market
- **Highly fragmented** market
- Significant **consolidation opportunity** with 800+ infusion companies in the U.S.

INVESTMENT CONSIDERATIONS

The Nation's
Largest
Independent
Home Infusion
Provider

New Leadership with Proven Value-Creation Track Record Advancing on Plan with Further Opportunities

Accelerating
Cash Flow and
Opportunity for
De-Leveraging

Only Publicly-Traded "Pure Play" in the Large and Growing Home Infusion Market

Patient Exodus from Hospital to Low-Cost Home Setting: A Long-Term Tailwind



Stephen Deitsch,
Chief Financial Officer and Treasurer

(720) 697-5200

stephen.deitsch@bioscrip.com



Kalle Ahl, CFA

(212) 836-9614

kahl@equityny.com

Devin Sullivan

(212) 836-9608

dsullivan@equityny.com